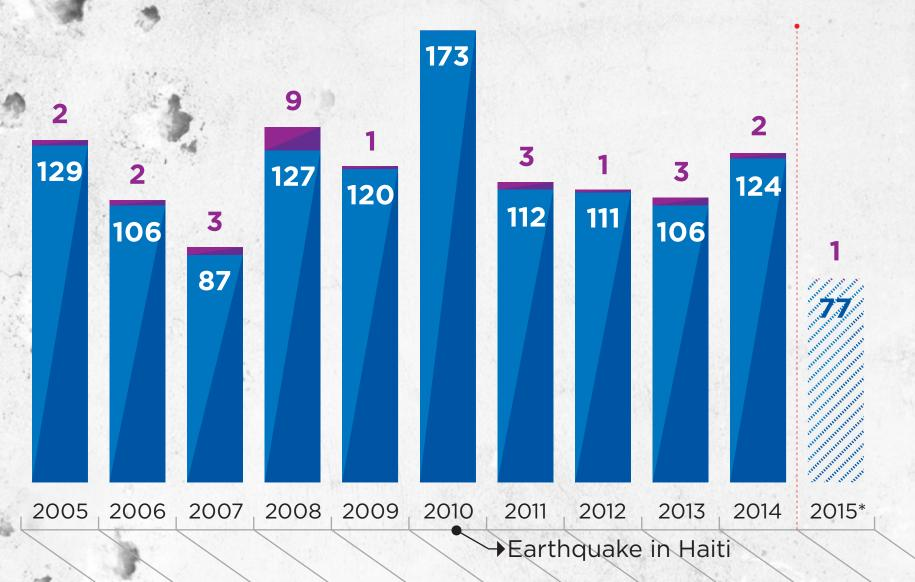
INITED NATIONS PEACEKEEPING **FHE HUMAN COST OF PEACE**

Keeping the peace is more dangerous and challenging than ever.

3%

122

Canada



U

124

Bangladesh

159

India

MALICIOUS ACT

Peacekeepers make up the vast majority of those killed in the pursuit of peace while serving under the UN flag.

PERSONNEL IN: PEACEKEEPING MISSIONS OTHER FIELD MISSIONS**

◀ 1948-2015*

3316 Peacekeepers 79 Other field missions' staff** **DIED IN THE CAUSE OF PEACE**

137

Pakistan

FATALITIES IN PEACEKEEPING MISSIONS



S Ш SUAL 4 U MOST WITH -2015* COUNTRIES 000

Since the first peacekeeping mission in 1948, over 3,000 peacekeepers have died while serving. Over the years, the following 10 troop contributing countries have suffered the most casualties:

111

Nigeria

145102

Ethiopia

104

UK

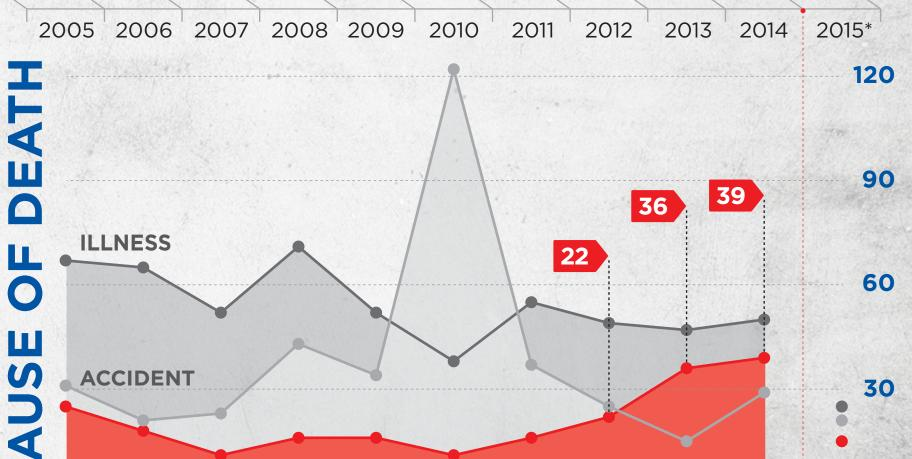
France

90

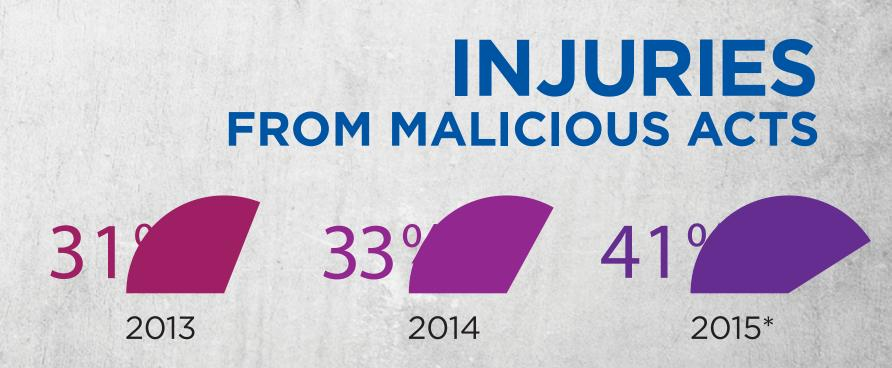
Ireland

133

Ghana



Cause of death by malicious acts has been increasing compared to deaths by accidents and illness.



Timbuktu

Today, Mali is the most dangerous peacekeeping mission with nearly a third of all security incidents (kidnappings, direct attacks, violent protects, etc.) compared with all other missions.



NAPSH **UN MISSION IN MAL**



*Data reflects Jan.-Aug. 2015 **UN Operations and Crisis Centre data. Includes political missions, but excludes agencies, funds and programmes.

un.org/peacekeeping